Ma

KEY STAGE

TIER **3-5**

2005

Mathematics test

Paper 1

Calculator not allowed

Please read this page, but do not open your booklet until your teacher tells you to start. Write your name and the name of your school in the spaces below.

Last name _______
School _____

Remember

- The test is 1 hour long.
- You must not use a calculator for any question in this test.
- You will need: pen, pencil, rubber, ruler and tracing paper (optional).
- This test starts with easier questions.
- Try to answer all the questions.
- Write all your answers and working on the test paper do not use any rough paper. Marks may be awarded for working.
- Check your work carefully.
- Ask your teacher if you are not sure what to do.

For marker's use only

Total marks

QCA/05/1429

Instructions

Answers



This means write down your answer or show your working and write down your answer.

Calculators



You **must not** use a calculator to answer any question in this test.

1. The table shows the average heights of boys and girls of different ages.

| Age (years) | Average height for boys (cm) | Average height for girls (cm) |
|-------------|-------------------------------------|--------------------------------------|
| 7 | 122 | 121 |
| 9 | 134 | 133 |
| 11 | 143 | 144 |
| 13 | 155 | 155 |
| 15 | 169 | 162 |


(a) What is the average height for girls aged 9 years old?

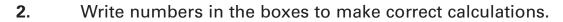


(b) A boy and a girl are both 15 years old.

Their heights are average for their age.

How much taller is the boy than the girl?





You must use different numbers each time.











3. (a) Write a number that is bigger than one thousand but smaller than one thousand one hundred.

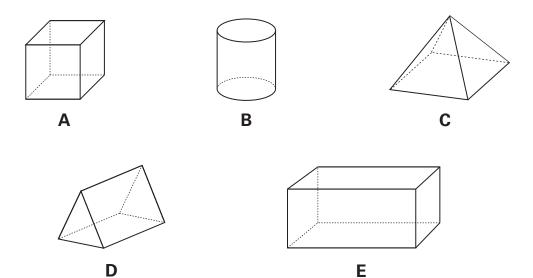
Write the number in figures not words.



(b) Now write a **decimal** number that is **bigger than zero** but smaller than one.



4. Look at the diagrams showing 3-D shapes.




(a) One of the shapes has one square face and four triangular faces.Write the letter of this shape.

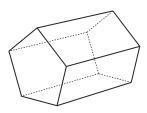


(b) Two of the shapes have six faces.

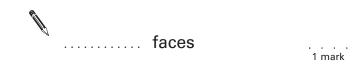
Write the letters of these shapes.



(c) Now look at this diagram showing another 3-D shape.



How many faces does the shape have?



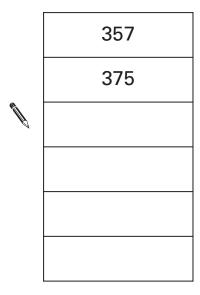
5. (a) You can make six different numbers using these three digit cards:

3

5

7

Complete the list to show the six different numbers.

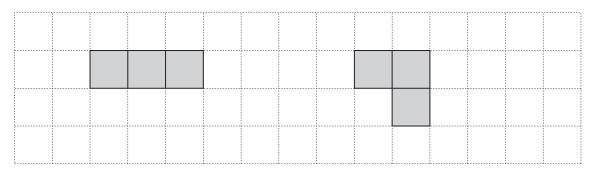


(b) From the list, write down the **smallest** number and the **biggest** number, then **add** them together.



. . . . 1 mark

Without reflections or rotations,
 three squares can join side-to-side to make only two different shapes.




Square grid

Without reflections or rotations,

four squares can join side-to-side to make only five different shapes.

Complete the five different shapes on the grid below.

The first one is done for you.



Square grid

3 marks

7. Here are the prices of food and drinks in a café.

| Food | | Drinks | | |
|----------|-------|--------|-------|--|
| Pizza | £1.40 | Tea | 65p | |
| Burger | 95p | Coffee | 90p | |
| Sandwich | £1.20 | Cola | 80p | |
| Toast | 90p | Juice | £1.00 | |

(a) Sally wants to buy one item of food and one drink.What is the least amount of money she can pay?



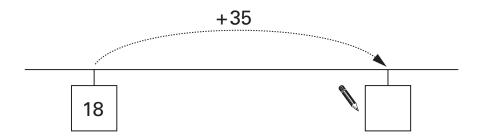
(b) Lee buys one item of food and one drink.

He pays with a £5 note and gets £2.60 change.

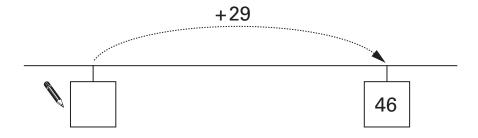
What did Lee buy?



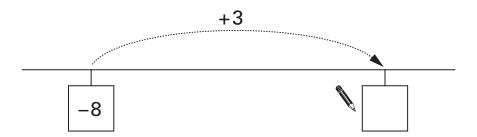
8. Write the missing numbers on the number lines.



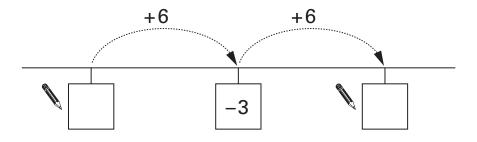
. . . . 1 mark



. . . . 1 mark



. . . . 1 mark

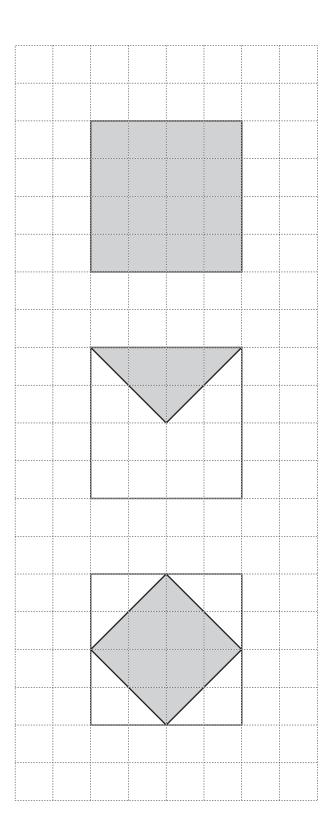


. .

. . . . 2 marks

KS3/05/Ma/Tier 3–5/P1

Look at the diagrams on the centimetre square grid.Work out the area that is shaded on each diagram.









10. (a) Add together **3.7** and **6.5**

(b) Subtract 5.7 from 15.2

(c) Multiply **254** by **5**

1 mark

(d) Divide **342** by **6**



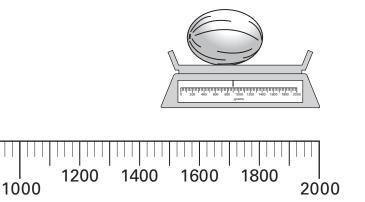
200

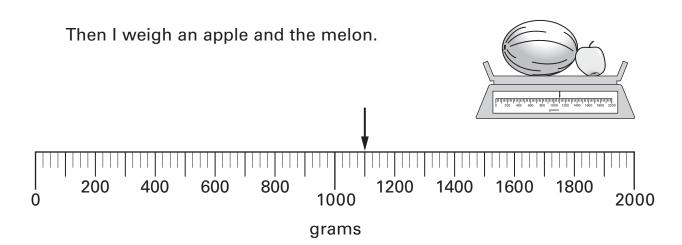
Ò

400

600

800





grams

Write the missing numbers in the sentences below.

The **melon** weighs grams.

. . . . 1 mark

The apple weighs grams.

. . . . 1 mark

(b) How many grams are in one kilogram?

Put a ring round the correct number below.

W

1

10

100

1000

10000

| | | Range of ages |
|-----------------|---|---------------|
| 12 . (a) | There are two children in the Smith family. | |
| | The range of their ages is exactly 7 years. | |
| | What could the ages of the two children be? | |
| | Give an example. | |
| | | |
| | | |
| | and | 1 ma |
| | | |
| | | |
| (b) | There are two children in the Patel family. | |
| | They are twins of the same age. | |
| | What is the range of their ages? | |
| | | |
| | | |
| | | |
| | years | 1 ma |

13

13. Here are four fractions.

$$\frac{3}{4}$$

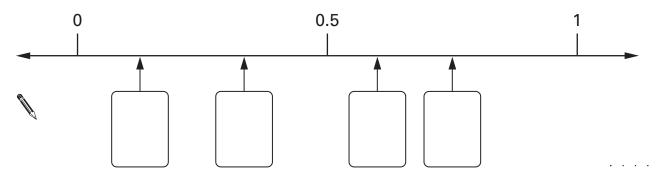
 $\frac{1}{8}$

 $\frac{1}{3}$

<u>3</u>

Look at the number line below.

Write each fraction in the correct box.



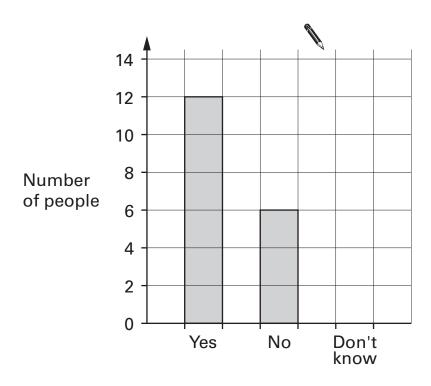
. . . . 2 marks

14. (a) Jackie asked 27 people:

'Do you like school dinners?'

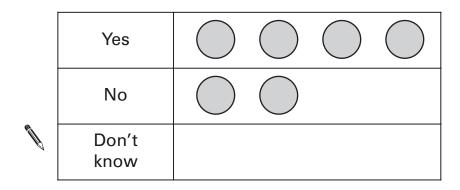
The bar chart shows her results for 'Yes' and 'No'.

Complete the bar chart to show her result for 'Don't know'.



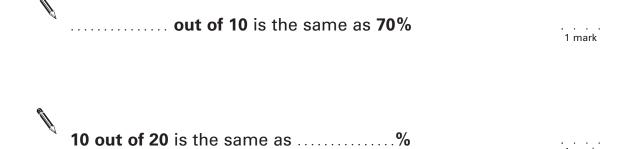
. . . . 1 mark

(b) This pictogram also shows her results for 'Yes' and 'No'.
Complete the pictogram to show her result for 'Don't know'.

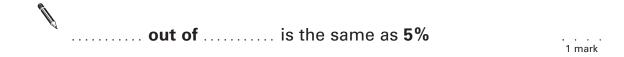


1 mark

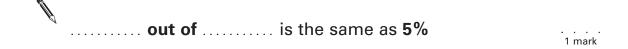
15. (a) Complete the sentences.



(b) Complete the sentence.



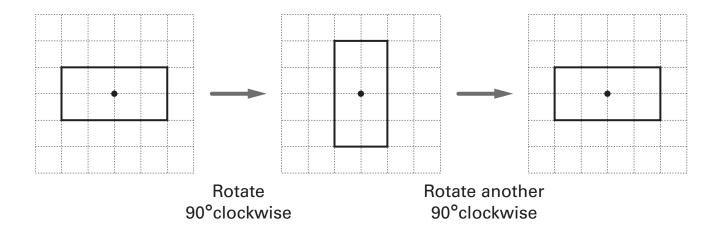
Now complete the sentence using different numbers.



16. The shapes below are drawn on square grids.

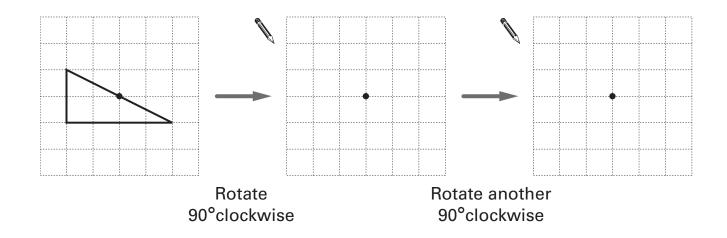
The diagrams show a rectangle that is rotated, then rotated again.

The centre of rotation is marked •



Complete the diagrams below to show the triangle when it is rotated, then rotated again.

The centre of rotation is marked •



2 marks

17. I am thinking of a number.

My number multiplied by 15 is 315

My number multiplied by 17 is 357

What is my number?



18. Complete the statements below.



When
$$x$$
 is 8 , $4x$ is

1 mark

When
$$x$$
 is $\frac{4x}{x}$ is $\frac{48}{x}$

. . . . 1 mark

When
$$x$$
 is 8 , is 48 .

19. (a) Look at these three numbers.

 $\left(\begin{array}{c}9\end{array}\right) \qquad \left(\begin{array}{c}11\end{array}\right) \qquad \left(\begin{array}{c}10\end{array}\right)$

Show that the mean of the three numbers is 10

. . . . 1 mark

Explain why the **median** of the three numbers is 10

(b) Four numbers have a mean of 10 and a median of 10, but **none** of the numbers is 10

What could the four numbers be? Give an example.

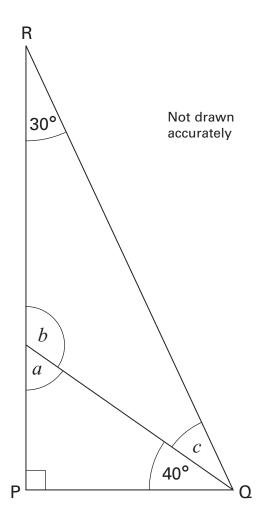








20. The diagram shows triangle PQR.



Work out the sizes of angles $\,a$, $\,b$ and $\,c$

. . . . 1 mark

. . . . 1 mark

 $a = \dots$

 $b = \dots$

 $c = \dots$

21. Solve these equations.

$$3y + 1 = 16$$

$$y = \dots$$

$$18 = 4k + 6$$

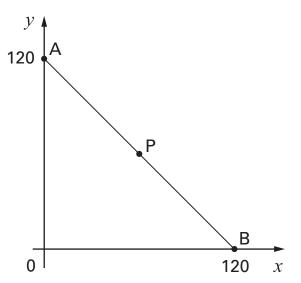
$$k = \dots$$
 1 mark

22. Work out

$$374 \times 23$$



. . . . 2 marks **23**. P is the **midpoint** of line AB.



What are the coordinates of point **P**?



END OF TEST

© Qualifications and Curriculum Authority 2005 QCA, Key Stage 3 Team, 83 Piccadilly, London W1J 8QA